

Peck, Frank ORCID: https://orcid.org/0000-0003-1976-154X (2015) Open innovation in Cumbria: who knows what, where and why? In: CRED seminar, 21 October 2015, Carlisle, UK. (Unpublished)

Downloaded from: http://insight.cumbria.ac.uk/id/eprint/2156/

Usage of any items from the University of Cumbria's institutional repository 'Insight' must conform to the following fair usage guidelines.

Any item and its associated metadata held in the University of Cumbria's institutional repository Insight (unless stated otherwise on the metadata record) may be copied, displayed or performed, and stored in line with the JISC fair dealing guidelines (available here) for educational and not-for-profit activities

provided that

- the authors, title and full bibliographic details of the item are cited clearly when any part of the work is referred to verbally or in the written form
 - a hyperlink/URL to the original Insight record of that item is included in any citations of the work
- the content is not changed in any way
- all files required for usage of the item are kept together with the main item file.

You may not

- sell any part of an item
- refer to any part of an item without citation
- amend any item or contextualise it in a way that will impugn the creator's reputation
- remove or alter the copyright statement on an item.

The full policy can be found here.

Alternatively contact the University of Cumbria Repository Editor by emailing $\underline{insight@cumbria.ac.uk}$.

Open Innovation in Cumbria: who knows what, where and why?

Professor Frank Peck (CRED Director)
Centre for Regional Economic Development





Open Innovation in Cumbria: who knows what, where and why?

Who knows what in Cumbria?

- Our businesses today (Industries)
- Our employees today (Occupations)

Who shares what in Cumbria and how is it shared?

- Unpicking proximity
- Cognitive distance
- Open innovation and the role if intermediaries

Discussion – implications for regional strategy



Who knows what in Cumbria?

Knowledge-intensive sectors?

A group of specific sectors within the economy that are knowledge intensive in their activity. They deal extensively with information/information technology and their business is all about the distribution or exchange of the information that they hold.

Usually defined in broad terms, but often applied in a more narrow sense to give precedence to RTD – key enabling technologies (KET) such as knowledge of electronics, telecoms, biotech, nanotechnology, advanced materials



"Knowledge-Intensive" Activities

Research & Development

72 Scientific research and development

ICT related

- 61 Telecommunications
- 62 Computer programming, consultancy and related activities
- 631 Data processing
- 262 Manufacture of computers and peripheral equipment

Media related

- 18 Printing and reproduction of recorded media
- 58 Publishing activities
- 263 Manufacture of communication equipment
- 591 Motion picture, video and television programme activities
- 60 Programming and broadcasting activities
- 639 Other information service activities



"Knowledge-Intensive" Activities

Knowledge-intensive services

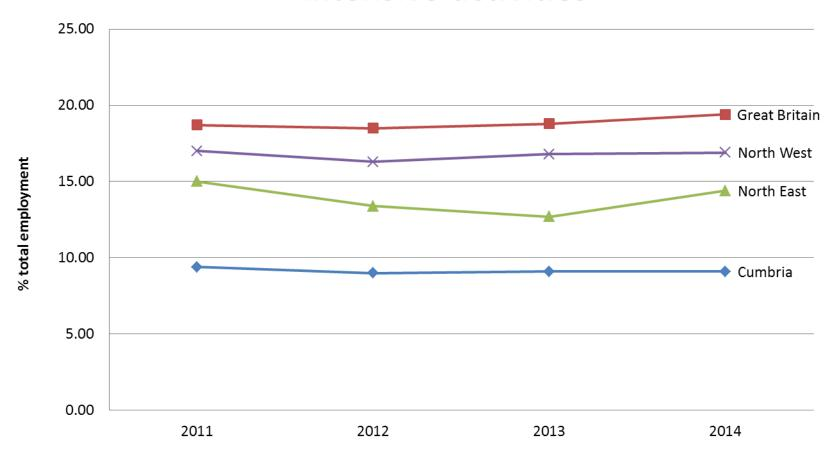
- 64 Financial service activities, except insurance and pension funding
- 65 Insurance, reinsurance and pension funding, except compulsory soc security
- 66 Activities auxiliary to financial services and insurance activities
- 69 Legal and accounting activities
- 70 Activities of head offices; management consultancy activities
- 74 Other professional, scientific and technical activities
- 82 Office administrative, office support and other business support activities
- 91 Libraries, archives, museums and other cultural activities
- 732 Market research and public opinion polling
- 711 Architectural and engineering activities and related technical consultancy
- 712 Technical testing and analysis
- 731 Advertising

Higher Education

854 Higher education



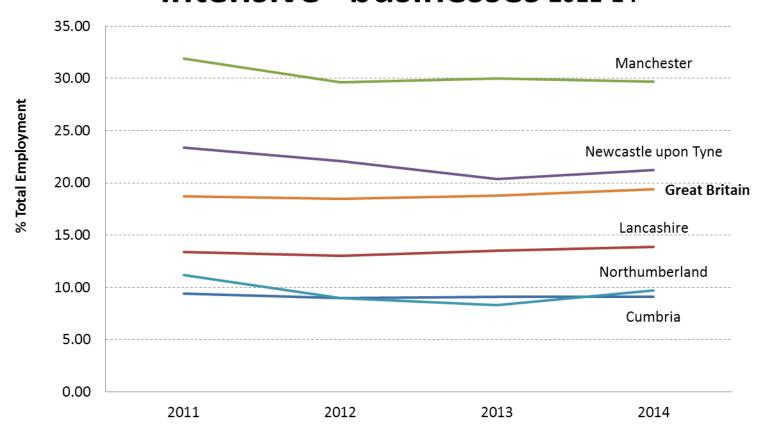
Percentage Employment in knowledge intensive activities



Source: Businesses Register and Employment Survey (BRES)



Employment in "knowledgeintensive" businesses 2011-14



Source: Businesses Register and Employment Survey (BRES)



	% Employment in Knowledge-intensive
Area	Businesses
Manchester	29.7
Trafford	23
Salford	22.9
Cheshire East	22.5
Cheshire West and Chester	22.2
Stockport	19.6
Liverpool	19.4
Great Britain	19.4
Halton	18.8
Warrington	18.4
Bolton	15.9
Bury	14.8
Lancashire	13.9
Sefton	12.9
Wirral	12.2
Blackburn with Darwen	11.1
Wigan	10.8
Oldham	9.6
Cumbria	9.1
St. Helens	9
Rochdale	8.8
Tameside	8.6
Blackpool	8.5
Knowsley	8.3

Source: Businesses Register and Employment Survey



Employment in "knowledge-intensive" businesses in Cumbria

70 : Activities of head offices; management consultancy activities	3,780
711: Architectural and engineering activities and related technical consultancy	3,240
69 : Legal and accounting activities	3,143
64 : Financial service activities, except insurance and pension funding	1,751
82 : Office administrative, office support and other business support activities	1,696
62 : Computer programming, consultancy and related activities	1,211
74 : Other professional, scientific and technical activities	1,162
91: Libraries, archives, museums and other cultural activities	923
854 : Higher education	911
712 : Technical testing and analysis	871
58 : Publishing activities	662
66: Activities auxiliary to financial services and insurance activities	647
61 : Telecommunications	417
18 : Printing and reproduction of recorded media	316
591: Motion picture, video and television programme activities	251
72 : Scientific research and development	169

Source: Businesses Register and Employment Survey (BRES)



UK Standard Occupational Classification 1-3

Major group	General nature of qualifications, training and experience for occupations in the major group
Managers, directors and senior officials	A significant amount of knowledge and experience of the production processes and service requirements associated with the efficient functioning of organisations and businesses.
Professional occupations	A degree or equivalent qualification, with some occupations requiring postgraduate qualifications and/or a formal period of experience-related training.
Associate professional and technical occupations	An associated high-level vocational qualification, often involving a substantial period of full-time training or further study. Some additional task-related training is usually provided through a formal period of induction.

Source: ONS



UK Standard Occupational Classification Group 1

1 MANAGERS, DIRECTORS AND SENIOR OFFICIALS

- 111 Chief Executives and Senior Officials
- 112 Production Managers and Directors
- 113 Functional Managers and Directors
- 115 Financial Institution Managers and Directors
- 117 Senior Officers in Protective Services
- 118 Health and Social Services Managers and Directors
- 119 Managers and Directors in Retail and Wholesale
- 121 Managers and Proprietors in Agriculture Related Services
- 122 Managers and Proprietors in Hospitality and Leisure Services
- 124 Managers and Proprietors in Health and Care Services
- 125 Managers and Proprietors in Other Services



UK Standard Occupational Classification Group 2

2 PROFESSIONAL OCCUPATIONS

- 211 Natural and Social Science Professionals
- 212 Engineering Professionals
- 213 Information Technology and Telecommunications Professionals
- 214 Conservation and Environment Professionals
- 215 Research and Development Managers
- 221 Health Professionals
- 222 Therapy Professionals
- 223 Nursing and Midwifery Professionals
- 231 Teaching and Educational Professionals
- 241 Legal Professionals
- 242 Business, Research and Administrative Professionals
- 243 Architects, Town Planners and Surveyors
- 244 Welfare Professionals
- 245 Librarians and Related Professionals
- 246 Quality and Regulatory Professionals
- 247 Media Professionals



UK Standard Occupational Classification Group 3

3 ASSOCIATE PROFESSIONAL AND TECHNICAL OCCUPATIONS

- 311 Science, Engineering and Production Technicians
- 312 Draughtspersons and Related Architectural Technicians
- 313 Information Technology Technicians
- 321 Health Associate Professionals
- 323 Welfare and Housing Associate Professionals
- 331 Protective Service Occupations
- 341 Artistic, Literary and Media Occupations
- 342 Design Occupations
- 344 Sports and Fitness Occupations
- 351 Transport Associate Professionals
- 352 Legal Associate Professionals
- 353 Business, Finance and Related Associate Professionals
- 354 Sales, Marketing and Related Associate Professionals
- 355 Conservation and Environmental associate professionals
- 356 Public Services and Other Associate Professionals



	Managers, directors + senior	Professional occupations	Associate prof & tech occupations	Total
Lancashire	50900	94400	63400	208700
Manchester	19000	54000	24400	97400
Cheshire East	23700	39000	26200	88900
Cumbria	26700	34200	23900	84800
Liverpool	15600	45600	21400	82600
Cheshire W and Chester	18700	29400	23200	71300
Stockport	15600	34000	18200	67800
Trafford	13800	32100	16800	62700
Wirral	11500	30900	17000	59400
Wigan	13800	19800	22000	55600
Sefton	13300	21800	18400	53500
Bolton	12300	22300	15400	50000
Warrington	11700	19600	16100	47400
Salford	11600	16000	14400	42000
Bury	8500	18000	13100	39600
Tameside	8100	16600	12700	37400
Rochdale	7800	14100	9500	31400
Oldham	7500	13300	10400	31200
St. Helens	6500	12700	8100	27300
Blackburn with Darwen	5000	9500	6500	21000
Knowsley	3500	8700	7500	19700
Blackpool	5300	7800	6100	19200
Halton	3900	7100	7800	18800

Source: Annual Population Survey 2014-15



	Managers, directors + senior	Professional occupations	Associate prof & tech occupations	Total
Trafford	12%	28%	15%	55%
Stockport	11%	24%	13%	48%
Cheshire East	13%	21%	14%	48%
Warrington	12%	19%	16%	47%
Bury	10%	21%	15%	46%
Cheshire West and Chester	12%	19%	15%	46%
Wirral	8%	23%	12%	43%
Manchester	8%	24%	11%	43%
Sefton	10%	17%	15%	42%
Liverpool	8%	23%	11%	42%
Bolton	10%	17%	12%	39%
Lancashire	9%	17%	12%	39%
Tameside	8%	16%	13%	37%
Salford	10%	14%	13%	37%
Rochdale	9%	16%	11%	36%
Wigan	9%	13%	14%	36%
Cumbria	11%	14%	10%	35%
St. Helens	8%	16%	10%	34%
Blackburn with Darwen	8%	15%	10%	34%
Oldham	8%	14%	11%	33%
Blackpool	9%	13%	10%	33%
Knowsley	6%	14%	12%	32%
Halton	7%	12%	13%	32%

Source: Annual Population Survey 2014-15



So, what do we know about who knows what?

There are many people employed in businesses in Cumbria that might be regarded as "knowledge-intensive" and significant for technological development (20,700)

While there are many, they represent a lower proportion (9%) of all workers compared to northern conurbations

There are many people employed in scientific, professional and technical occupations (84,400)

But again this is a lower proportion (35%) compared to northern cities

Conclusion – there is perhaps more scientific, technical and professional work happening in Cumbria than may be commonly assumed...... but not as much as might be hoped We know much less about how knowledge is exchanged



Boschma (2005) Proximity and innovation

Critical of "fixation with geographical proximity"

Geographic proximity – Short distance brings people together to "favour information contacts and facilitate exchange of tacit knowledge" (p.69)

Social proximity – Economic exchanges are embedded in social relations. Social ties affect economic outcomes. Closely linked to concepts of trust and social capital (p.66)

Institutional proximity – organisational arrangements (arrangement of firms and organisations in networks) – can both enable and block knowledge exchange (p.64)

Cognitive proximity – other forms of proximity may bring actors closer together, but whether or not any useful knowledge is exchanged depends fundamentally of "cognition" (p.63)



Innovation and Cognitive Proximity

- "Some degree of cognitive proximity is required to ensure that effective communication and interactive learning takes place" (Boschma, 2009, p. 293)
- Cognition? "mental processes involved in acquiring knowledge"
- Cognition has been grounded in different theoretical perspectives:
- As a means of comprehending patterns in terms of "bounded rationality" within a neo-classical economic framework and equilibrium –
 - Innovation actors lack perfect knowledge, therefore -
 - Actors seek to reduce uncertainty by adopting routine behaviour, customs and social practices
 - Cognition therefore refers to the way in which innovation actors identify, interpret, exploit or generate new knowledge
 - This process has both conscious and unconscious elements that affect the selection or "filtering" of large amounts of complex information




Cognitive Proximity and Unintended Spillovers

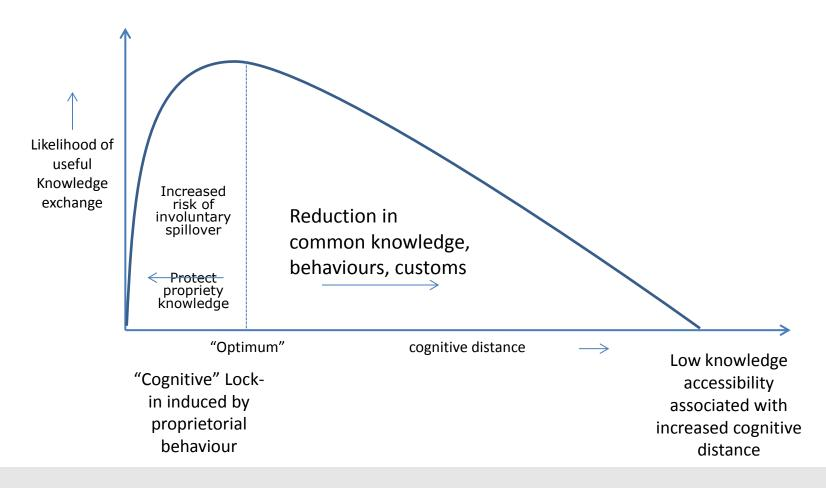
- Cognitive distance "extent to which two actors share the same knowledge" - "cognitive fields" around individual actors that need to overlap with others for meaningful and useful knowledge exchange to take place between them
- BUT also about behaviours, routines, assumptions Lorenzen (2006) firms in agglomerations "share language and codebook that holds down misunderstandings and renders knowledge coordination more efficient" (p.77)
- And also about shared capabilities and ambitions Antonelli (2007, p.9)
 Where innovation actors have very similar capabilities, capacities and
 ambitions "knowledge is characterised by substantial rivalry in
 exchange............ In such circumstances, "knowledge-holders have a clear
 incentive to delay dissemination and leakage of knowledge to third
 parties".
- Relationship between efficiency of knowledge exchange and cognitive distance is therefore non-linear. Cognitive distance is also multifaceted.



Cognitive distance



Cognitive distance – micro scale



Moving to the Meso-Scale

- Simple case of 2 actors (dyadic) can be extended to communities of actors in networks – first, a triadic configuration where two actors become more proximate because they both learn from a third actor (indirect ties).
- Then extends then to complex systems within networks that cut across industries, sectors, regions.
- Simple model at micro level lacks dynamic element –
 Knowledge base of actors changes continuously over time –
 through interactive learning, actors can reduce their cognitive
 distance "where both partners jointly learn something new
 leading to more similar knowledge bases" (Balland et al 2014
 p.912) (cognitive convergence)



Meso-scale analysis of Cognitive space

- Scaling up the concept of "cognitive space" is challenging both empirically and conceptually.
- Conceptual complex landscape of overlapping and disconnected cognitive spaces woven through networks and institutional settings
- Empirical approaches examples:
 - Analysis of groups of industries measuring "relatedness" using SIC digit codes (e.g. SIC 4 digit codes in the Same 2 digit codes are "Related")
 - Co-occurrence of SIC codes how often two industry codes are found in the same economic entity



Open Innovation

Henry Chesbrough (2006) <u>Open Innovation: the New Imperative for creating and profiting from technology</u>. Harvard Business School Press

- Closed innovation paradigm
- Open innovation paradigm
- Connecting internal and external innovation
- Innovation leadership
- Examples of IBM, INTEL



Closed innovation

Hire (and hoard) the best and brightest people
Discover and develop new products and processes ourselves
Be the first to make discoveries
The company that discovers things soonest will get to market first and win

THEREFORE

We need to control our intellectual property so our competitors do not benefit from our ideas

Paradigm worked for those that proved successful at it for most of the 20th century



Open innovation

Challenges to the "closed" model – erosion factors

- Hugely increased levels of geographical and institutional mobility of highly qualified workers
- Hugely increased pace of technological change and shorter product life cycles
- Increasingly knowledgeable customers and suppliers upon whom firms depend in complex supply chains
- Increased complexity of the knowledge landscape

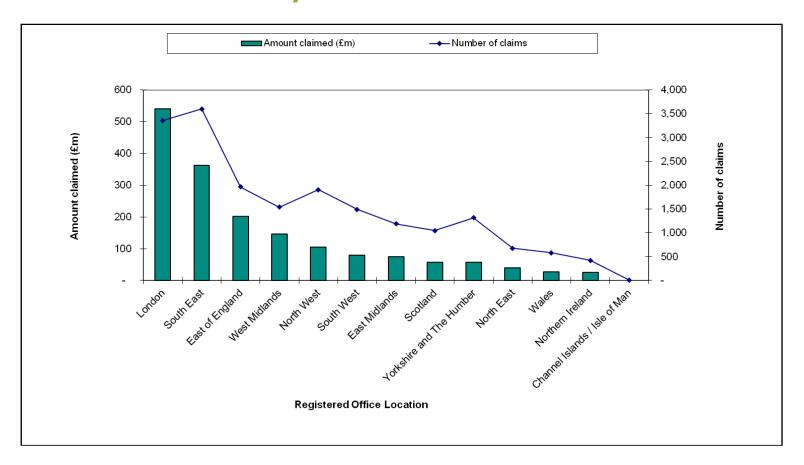


Open innovation principles

- Not all the smart people work for us
- We need internal R&D for credibility and having something to offer, but its value is diminished by being disconnected to external R&D
- We do not need to author research in order to benefit from it
- If we combine the best internal and external R&D, we will win
- THEREFORE we can profit from use of the IP of others and access IP of others for our own benefit. Encourage licensing agreements, spinouts.
- Paradigms co-exist and represent tension in innovation systems
- It is not a linear shift from one to the other but iterative and marked by oscillation



Registered office regional analysis of R & D tax credit claims, 2013-14



Source: HMRC



MEASURES OF REGIONAL INNOVATION

	NW England	NE England	SE England
Public R & D expenditures	0.4	0.37	0.52
Business R&D expenditures	0.67	0.46	0.67
Non-R & D innovation expenditures	0.49	0.47	0.54
SMEs innovating in-house	0.52	0.49	0.51
Innovative SMEs collaborating with others	0.37	0.43	0.38
EPO patents	0.43	0.43	0.57
Technological (product or process) innovators	0.54	0.51	0.53



Corporate responses in the past

- Shift from Branch economy to knowledge economy
 Reintegration of research, production and markets
 Reinsertion of high level functions in local sites
 Shift from "global outpost" (cost driven) to global listening post (knowledge driven)
- The move to create "developmental branches" with continental or global product mandates
- Reinvestment and restructuring of industrial north a "hidden revolution"?



Table 7: Respondents by overall production system

	High volume production line	Low volume flexible production	One-off to order /Prototypes	Processing bulk materials	Totals
Foreign TNC	8	4	1	2	15
UK TNC	8	3	-	4	15
UK national	6	3	1	3	13
Totals	22	10	2	9	43

Source: authors' survey 1997



Table 10: Employment structure of establishments - % scientific workers

% scientific and technical	Foreign TNCs	UK TNCs	UK Nationals	Total
Less than 5%	6	9	7	22
5-10%	3	4	4	11
11-20%	4	1	0	5
Over 20%	1	0	2	3
Total	14	14	13	41

Source: authors' survey, 1997



Table 13: Functional characteristics of survey plants

	Foreign TNCs	UK TNCs	UK Nationals	Total
Purchasing	14	13	12	39
Personnel Training	15	13	10	38
Personnel Recruitment	14	13	10	37
Accounts	14	12	11	37
Financial Management	13	9	10	32
Product Development	11	10	8	29
Sales Management	8	8	10	26
Marketing	10	5	7	22
Innovative Process Research	9	6	7	22
Innovative Product Research	7	6	6	19
Total number of plants in category	15	15	13	43

Source: authors' survey 1997



Table 15: Change in functions at survey sites

	Foreign	1 TNCs	UK 7	ΓNCs	UK Na	tionals	To	tal
	Gain	Loss	Gain	Loss	Gain	Loss	Gain	Loss
Personnel Training	2	0	1	0	0	0	3	0
Purchasing	2	1	1	0	0	0	3	1
Sales Management	2	1	2	1	0	0	4	2
Personnel Recruitment	1	0	1	0	0	0	2	0
Accounts	0	0	1	0	0	1	1	1
Product Development	1	0	3	0	0	0	4	0
Innovative Process Research	1	0	1	1	0	0	2	1
Innovative Product Research	0	1	2	2	0	0	2	3
Marketing	2	1	2	2	0	0	4	3
Financial Management	0	1	1	1	1	1	2	3
Column totals	11	5	15	7	1	2	27	14
Total number of plants in category	1	5	1	5	1	3	4	3

Source: authors' survey 1997



Table 11: Re-investment in externally-owned plants in the past five years

Foreign TNCs	UK TNCs	UK Nationals	Total
3	7	3	13
4	3	2	9
4	4	4	12
3	0	1	4
1	0	0	1
0	1	3	4
15	15	13	43
	TNCs 3 4 4 3 1 0	TNCs 3 7 4 3 4 4 3 0 1 0 0 1	TNCs Nationals 3 7 3 4 3 2 4 4 4 3 0 1 1 0 0 0 1 3

Source: authors' survey, 1997



Contemporary Cumbria and open innovation

- Several of our key sectors have significant barriers (defence industries, nuclear safety)
- Previous attempts to encourage spinout from nuclear industry limited until recently
- Prospects for open innovation in the supply chain may be fewer issues with various forms of "proximity". SMEs technical partnerships to expand globally (REACT, Forth Engineering, Safety Critical)
- Some examples from our corporate sector Pirelli interaction with supply chain, James Cropper innovation through customer interaction, Innovia Films partnership with Swedish optics firm
- The need for intermediaries to bridge cognitive/institutional divides
- Role of HEIs in the region
- Specialist organisations with mixed public-private funding Innovus model – public-private funding to support prototype development



Innovation Intermediaries Typology

Linkage / Liaison	Acts as an institutional and cultural intermediary between actors.
office or unit	Takes responsibility for managing the interface between
	organisation and external institutions
Interface agency	Institution that provides an interface between public sector and
	industry
Bridging	Acts as intermediary for transfer of knowledge
institution	
Technology	Facilitates transfer of knowledge between organisations.
Broker	Creates direct links with government, universities and industry,
	maintains short communication channels and limited number of
	links to retain value of information
	Facilitates transfer of discoveries that are incompatible with firms
	current product mix of process capabilities to other firms
Gatekeeper	Facilitates internal dissemination of knowledge acquired in the
	collaboration. Parties should carefully design and implement
	interface to avoid information appropriation by key individuals
Transfer agent	Administers and manages cooperative research programmes.
	Build a research network of contacts

Source: Mittila T (2000) Intermediary Organisations in a Regional Development Network



National Interventions – Innovate UK

- The Catapult centres are a network of world-leading centres designed to transform the UK's capability for innovation in specific areas and help drive future economic growth.
- They are a series of physical centres where the very best of the UK's businesses, scientists and engineers work side by side on latestage research and development - transforming high potential ideas into new products and services to generate economic growth.
- The Catapults network has been established by Innovate UK, and is one of the ways we support innovation by UK business. They will do this by providing access to expert technical capabilities, equipment, and other resources required to take innovative ideas from concept to reality.



UK Catapult centres Offshore Renewable Energy Glasgow **High Value Manufacturing** AFRC – Strathclyde CPI - Wilton / Sedgefield AMRC & NAMRC - Rotherham WMG – Coventry MTC - Ansty NCC - Bristol **Future Cities** London Connected Digital Economy London **Cell Therapy** London Transport Systems Milton Keynes Satellite Applications Harwell **Future Cities**



Local and Regional Interventions?

- Local and regional scales generally overlooked
- •What is already happening at this scale?
 - Development of intermediaries on West Coast
 - Use of Growth Fund
 - Pipeline projects in Structural Funds
 - HEI initiatives
- •Is there scope for a more systematic approach to fostering innovation in Cumbria?
 - Sector-based
 - Working in supply chains
 - Connecting with Catapults
 - Ground level approaches with groups of SMEs



Open Innovation in Cumbria: who knows what, where and why?

Professor Frank Peck (CRED Director)
Centre for Regional Economic Development



